



Annual Conference Risk Dashboard

Objective and Wespath's Role

As a fiduciary, Wespath protects plan participants and plan sponsors by anticipating, assessing and managing potential risks to plan funding.

This is achieved by setting clear standards for data collection and reporting, educating plan sponsors about plan status, and establishing appropriate funding rules.

Pension Risk

Two key risks we worry about:



Plan Sponsors

"Am I going to be required to make unexpected contributions?"




Participants


"Am I going to lose part of my benefit?"

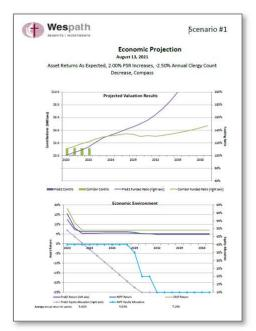
Wespath needs to ensure that all stakeholders are aware of the level of risk they are exposed to.

Risk Monitoring Tools—Examples





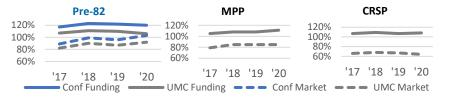






2020 Risk Dashboard ABC Annual Conference

LIABILITIES & FUNDING LEVEL



\$41M WITHDRAWAL LIABILITY The withdrawal liability as of February 1, 2021 is 40.3% of the churches' 2019 income.



The postretirement medical plan underfunding, based on your 2021 CBFP, is 1.9% of the churches' 2019 income. This underfunding is in addition to your pension liability.



On a per-attendee basis, the 2020 underfunding of the pension liability (on a market basis) is \$586. This compares to an average across all conferences of \$1,030. This does not count the postretirement medical liability.

Pre-82 Reserves

The ABC Annual Conference has sufficient in-plan assets such that the 2022 Pre-82 contribution is \$0 but does maintain a Pre-82 pension reserve of \$2 million according to the 2021 CBFP.

CONTRIBUTIONS

1.1%
PENSION
EXPENSE

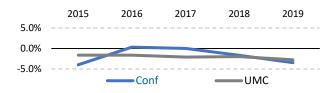
The pension contributions of \$1.2 million for 2022 represent 1.1% of the churches' 2019 annual expenses. This compares to an average across all conferences of 1.8%. Over the past five years, the pension contribution has decreased from 1.3% to 1.1% of church expenses.

\$30 DOLLAR-PER-DONOR

On a per-attendee basis, the 2022 pension contributions amount to \$30. This amount has decreased from \$35 five years ago and compares to a 2020 average across all conferences of \$47.

CHURCH MEMBERSHIP





The ABC Annual Conference has lost church membership at a rate of -1.8% per year over the past five years. This is less than the five-year average of -2.3% across all U.S. conferences. Most recently, your rate has been -3.5%.

Meanwhile, the number of churches has **decreased** at a rate of **-1.4%** over the past five years, and the number of Full-Time Equivalent (FTE) active clergy has **decreased** by **-2.2%** per year.

Annual Conference Feedback



Overall feedback is positive and led to conversations around areas of concern for conferences



Most common question: Does this include other conference assets not at Wespath?



Follow up conversations focus on:

- Better understanding of exit liabilities
- On-going conversations about post-retiree medical
- Economic projections

2021 Risk Dashboards

- Expected to be issued in Q1/2022
- Very similar to 2020 risk dashboard
- Two changes

More robust reflection of conference's reserves

Expect separate outreach to gather information not currently in CBFP

Consistent use of church attendee statistic

Drop use of overall membership

